email: info@riverside-furniture.com

Rosalie Occasional Table Assembly Instructions

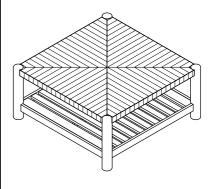
Made in Viet Nam

Page 1 of 2

Warning:

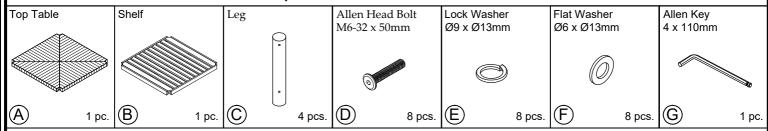
- Be sure to check all packing material carefully for small parts, which may have come loose inside the carton during shipment.
- To prevent possible scratches and damage, this furniture MUST BE ASSEMBLED BY TWO PEOPLE on a soft surface such as a blanket or carpet.

Important Use Information: We recommend using coasters, placemats and trivets when placing hot or cold containers on this item. It is also recommended to quickly cleanup any spills to minimize exposure to moisture. Doing so will prolong the life and look of the item for many years.

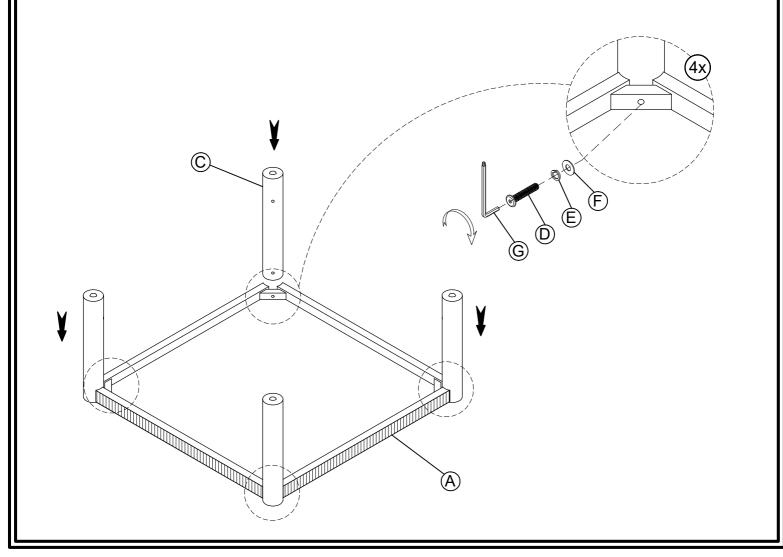


30703 Woven Square Cocktail

Components and Hardware List



STEP 1: Do not fully tighten all bolts





email: info@riverside-furniture.com

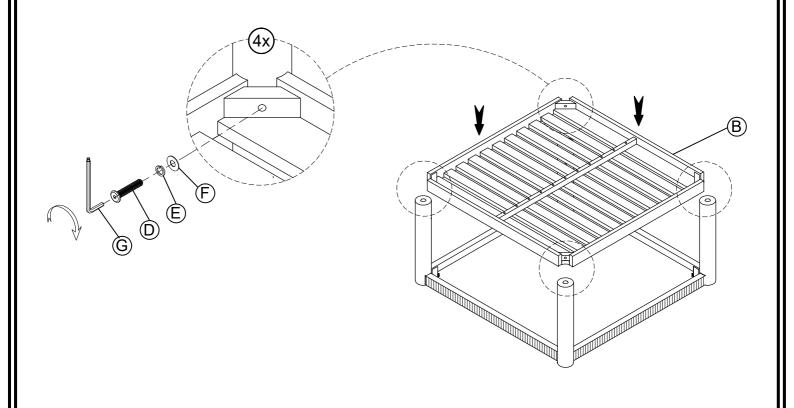
Rosalie Occasional Table Assembly Instructions

Page 2 of 2

Made in Viet Nam

30703 Woven Square Cocktail

STEP 2: Using the Allen Key to tighten all bolts



Complete

